

Survey for Potential Insect Biological Control Agents of *Ligustrum sinense* (Scrophulariales: Oleaceae) in China

Author(s): Yan-Zhuo Zhang, James L. Hanula, Jiang-Hua Sun Source: Florida Entomologist, 91(3):372-382. Published By: Florida Entomological Society DOI: <u>http://dx.doi.org/10.1653/0015-4040(2008)91[372:SFPIBC]2.0.CO;2</u> URL: <u>http://www.bioone.org/doi/</u> full/10.1653/0015-4040%282008%2991%5B372%3ASFPIBC%5D2.0.CO%3B2

BioOne (<u>www.bioone.org</u>) is a nonprofit, online aggregation of core research in the biological, ecological, and environmental sciences. BioOne provides a sustainable online platform for over 170 journals and books published by nonprofit societies, associations, museums, institutions, and presses.

Your use of this PDF, the BioOne Web site, and all posted and associated content indicates your acceptance of BioOne's Terms of Use, available at <u>www.bioone.org/page/</u><u>terms_of_use</u>.

Usage of BioOne content is strictly limited to personal, educational, and non-commercial use. Commercial inquiries or rights and permissions requests should be directed to the individual publisher as copyright holder.

BioOne sees sustainable scholarly publishing as an inherently collaborative enterprise connecting authors, nonprofit publishers, academic institutions, research libraries, and research funders in the common goal of maximizing access to critical research.

SURVEY FOR POTENTIAL INSECT BIOLOGICAL CONTROL AGENTS OF *LIGUSTRUM SINENSE* (SCROPHULARIALES: OLEACEAE) IN CHINA

YAN-ZHUO ZHANG¹, JAMES L. HANULA^{2*} AND JIANG-HUA SUN¹

¹State Key Laboratory of Integrated Management of Pest Insects & Rodents, Institute of Zoology, Chinese Academy of Sciences, Beijing 100101, P.R. China

²USDA Forest Service, Southern Research Station, 320 Green St., Athens, GA 30602-2044, USA

*Corresponding author

Abstract

A systematic survey of Chinese privet foliage, stems, seeds, and roots for associated phytophagous insects was conducted in China during 2005 and 2006 in order to establish basic information about the insect communities that Chinese privet harbors and to evaluate the abundance and damage caused by these insects. A total of 170 phytophagous insect species in 48 families and 5 orders were collected from Chinese privet in China. The insects belong to 4 feeding guilds: foliage, sap, stem, and root feeders. The impact of foliage feeders varied by site and over time. The mean percent defoliation of Chinese privet over all sites and years was $20.5 \pm 8.2\%$, but ranged as high as 48%.

Key Words: Chinese privet, biological control, invasive species, exotic species

RESUMEN

Se realizo un sondeo sistemático de los insectos fitófagos asociados con el follaje, ramas, semillas y raíces de Cabo chino *Ligustrum sinense* en China durante 2005 y 2006 para establecer información básica sobre las comunidades de insectos que usan *L. sinense* como un refugio y a la vez para evaluar la abundancia y daño causado por estos mismos. Un total de 170 especies de insectos consumidores en 48 familias y 5 órdenes fueron recolectada de *L. sinense* en China, que pertenecen a 4 grupos de consumidores: los que se alimentan sobre el follaje, savia, tallo y raíces. El impacto de los consumidores de follaje varía según el sitio y la época. El promedio del porcentaje de defoliación de *L. sinense* en todos los sitios y años estudiados fue de $20.5 \pm 8.2\%$, pero se observo rangos altos hasta de un 48%.

Chinese privet, *Ligustrum sinense* Lour., is an invasive exotic weed in the United States where it is a perennial, semi-evergreen shrub or small tree that grows to 10 m in height. This species is of great concern in the southeastern United States (Faulkner et al. 1989; Stone 1997), but it ranges from Texas to Florida, and as far north as the New England states (The Nature Conservancy 2004; University of Connecticut 2004). In addition, it has been introduced into Puerto Rico and Oregon (USDA-NRCS 2002).

Chinese privet is native to China, Vietnam, and Laos (The Nature Conservancy 2004; Wu & Raven 2003). In China it is found in the provinces south of the Yangzi River (Qui et al. 1992). It can be found between 200 and 2600 m in elevation where it occurs in mixed forests, valleys, along streams, thickets, woods, and ravines (Wu & Raven 2003; Qui et al. 1992).

Ligustrum sinense has been studied in China for its chemical composition and the medicinal value of its bark and leaves (Ouyang & Zhou 2003; Ouyang 2003). It has never been recorded as a noxious weed in either agricultural or forest settings. Chinese privet is grown nationwide as an ornamental hedge plant, for its berries used in brewing, and for oils extracted from seeds and used in soap making (Qui et al. 1992).

Chinese privet was introduced into the United States in 1852 (Coates 1965; Dirr 1990) as an ornamental shrub, for hedgerows (USDA-NRCS 2002), and sometimes as single specimens for its foliage and profusion of small white flowers (Dirr 1990; Wyman 1973). It is a forage plant for deer in the southeastern U.S. (Stromayer et al. 1998a; Stromayer et al. 1998b; The Nature Conservancy 2004). According to Small (1933), the species was escaping from cultivation in southern Louisiana by the 1930s. A survey of appropriate herbaria reveals collection records from Georgia as early as 1900. Based on herbarium records the species became naturalized and widespread in the southeast and eastern U.S. during the 1950s, 60s, and 70s (USDA-NRCS 2002).

Chinese privet is widely believed to drastically reduce native plant biodiversity because of its ability to shade out native vegetations (USDI Fish and Wildlife Service 1992; Merriam & Feil 2002) and form dense, monospecific stands that dominate the forest understory (Dirr 1990). Recent surveys in the southeastern United States show Chinese privet completely covers 0.9 million acres and colonies of varying densities can be found on another 17.6 million acres (Rudis et al. 2006). In 1998, the U.S. Department of Agriculture listed privet as one of 14 species with the potential to adversely affect management objectives in North Carolina's National Forests. Similarly, the Florida Exotic Pest Plant Council lists Chinese privet as a Category 1 invasive species (FLEPPC 2007). More recently, The Nature Conservancy ranked Chinese privet as having high potential to disrupt the ecological balance (NatureServe 2006).

In addition to privet's impact on natural landscapes, it can be directly harmful to humans. The flower of Chinese privet is toxic to humans causing symptoms such as nausea, headache, abdominal pain, vomiting, diarrhea, weakness, and low blood pressure and body temperature (USDA-NRCS 2002). Where Chinese privet occurs in abundance, floral odors may cause respiratory irritation (Westbrooks & Preacher 1986).

Repeated mowing and cutting will control the spread of L. sinense, but may not eradicate it (Tennessee Exotic Pest Plants Council 1996). Although modern herbicides, including glyphosate, effectively kill privet (Tennessee Exotic Pest Plants Council 1996; The Nature Conservancy 2004; Madden & Swarbrick 1990; Harrington & Miller 2005), environmental concerns will limit use of herbicides on public land or in sensitive areas. Faulkner et al. (1989) reported that in experimental trials of prescribed burning, there was no significant difference in the abundance of Ligustrum sinense in burned vs. unburned plots.

Plants unimportant in their native habitat may reach damaging levels when released from control by important natural enemies through introduction into new geographic areas (Van Driesche & Bellows 1996). This suggests that exploration for Chinese privet natural enemies in China might detect species suitable for use in a classical biological control program in the U.S. Chinese privet is considered a good candidate for classical biological control because it has no known biological control agents capable of lowering its pest status in North America (The Nature Conservancy 2004), and no native Ligustrum spp. occur there. Johnson & Lyon (1991) list at least 27 species of insects or mites that feed on *Ligustrum* spp. in the United States, however, none suppress populations of this plant in forests. In contrast, based on published records, China appears to have a rich complex of natural enemies that attack *Ligustrum* spp. (Zheng et al. 2004) and the potential for finding a biological control agent is high. However, little is known about their relative abundance and impact on their host plant. Therefore, a cooperative program was initiated in 2005 to survey for natural

enemies of Chinese privet in China, with the goal of finding potential biocontrol agents. Here we report results of systematic surveys conducted in 2005 and 2006, and provide a list of the phytophagous insects found. We provide basic information about the insect community on Chinese privet in China and identify species that may have potential as biological control agents in the US. Preliminary information on impacts of different feeding guilds on Chinese privet in China is also reported.

MATERIALS AND METHODS

Survey Sites

Our surveys focused primarily on 6 sites in Huangshan city (118.16, 29.43, elevation approximately 200m) in Anhui Province, China, because the climate-matching program Climex (Hearne Scientific Software, Melbourne, Australia) indicated that this was the province most similar in climate to the southeastern United States (Sun et al. 2006). The seventh site was established in Guiyang (Huaxi, 106.40, 26.25, elevation approximately 1096 m), Guizhou Province, which is another area where Chinese privet is prevalent in China, but it is much further south and warmer than the Anhui sites.

In order to collect the most natural enemies of privet, our survey sites were selected to include habitats varying from natural areas to semi-natural and planted sites. These were as follows:

(1) Pure natural sites included 1 site in Lingnan adjacent to the Jiulong Natural resource conservation area in Xiuning County in the most southern region of Anhui Province; a second site on an unnamed island in the suburb of Huangshan city; and a third site in Guiyang. Chinese privet in these 3 sites grew naturally mixed with many other plant species and most grew relatively tall (over 3 m).

(2) Semi-natural sites included 1 site in Zhanchuan, a small town south of Huangshan city, and a second site at the Institute of Forestry (IOF) located in the north of Huangshan city. Chinese privet plants in these sites grew semi-naturally but were near agricultural lands where they were more likely to be disturbed by local residents.

(3) Planted sites included 1 site in She County east of Huangshan city. The other site was in the center of Huangshan city. Chinese privets in these sites were abundant and planted as ornamental shrubs along roads. All plants were small periodically pruned shrubs less than 1.5 m tall.

Systematic Sampling

At each site, 10 Chinese privet plants were randomly selected for sampling, marked with stakes and surrounded by a circle of colored tape and a sign to prevent human disturbance and for ease of relocation. Privet plants in Zhanchuan, IOF and She county in Anhui Province were surveyed from May to Aug, 2005 and from Apr to Oct, 2006. Privet on the island near Huangshan city was sample from Jun to Aug 2005 when sampling was discontinued because it was cleared for development. Privet in Lingnan, Huangshan city, and Guiyang were surveyed for 1 year from Apr to Sep 2006. At all sites, surveys were conducted at 10day intervals during the survey periods. Collection of insects feeding on Chinese privet was accomplished by hand-picking, aspirating, and sweep-netting each sample plant 30 times. In some cases, cages were placed over branches to capture insects as they emerged. When immature insects were found, they were collected in a plastic bag together with the plant part on which they were feeding and returned to our lab to be reared to the adult stage to confirm the species.

Most insect species were identified by Professor Yang Chuncai (Anhui Agricultural University). Some Chrysomelidae were identified by Professor Wang Shuyong (Institute of Zoology, Chinese Academy of Sciences [CAS]), some Lepidoptera larvae were identified by Professor Wang Linyao (Institute of Zoology, CAS), and some Homoptera were identified by Professor Liang Aiping (Institute of Zoology, CAS). Pseudaulacaspis pentagona (Targioni-Tozzetti) was identified by Professor Xie Yingping (Shanxi University). Others were sent to the Zoological Museum of the Institute of Zoology, CAS, where they were distributed to appropriate taxonomists for identification. All phytophagous insects were evaluated based on their frequency of occurrence on Chinese privet, stage of development, and collecting site. Information on insect host range was obtained from the references "Economic Insect Fauna of China", edited by the Editorial Committee of Fauna Sinica, Academia Sinica (Chou et al. 1985; Ge 1966; Tan et al. 1985; Yu et al. 1996; Liu 1963; Liu & Bai 1977; Wang 1980; Zhang 1985; Zhang 1995; Zhao & Chen 1980).

Foliage Damage

Defoliation rate was estimated by averaging defoliation of 120 leaves per plant. Samples consisted of 10 leaves randomly selected from 3 layers (high, middle, and lower layer) and 4 cardinal directions (east, south, west, and north) in each layer, for a total of 12 sampling locations on each plant. Defoliation was estimated by placing leaves on transparent graph paper with a 1-mm² grid and measuring total leaf area and leaf area removed.

Stem Damage

Altogether, 900 plants of Chinese privet were investigated for signs of insect feeding within stems, oviposition, and damage at all survey sites. Stem damage was described by attributes, including physical shape, the distance of the damage from the ground, the diameter of stem with boring hole and so on.

Root and Seed Damage

Fifty roots were dug from randomly selected sample sites and examined for root damage. Adult insects found feeding on roots were collected for identification and larvae were returned to the laboratory with pieces of root for rearing to the adult stage. In order to detect insects feeding in seed, 500 immature seeds were collected randomly from survey sites and half were dissected in the laboratory. Also, 200 panicles with 25 to 58 mature seeds per panicle plus the remaining immature seeds were collected and placed in glass containers with fine gauze lids in order to collect adult seed-feeders emerging from them.

RESULTS

The phytophagous insects associated with Chinese privet in China are listed in Table 1. In all, 170 species in 5 orders and 48 families were collected from Chinese privet in Anhui and Guizhou Province from 2005 to 2006. Insects were found in 4 different feeding guilds: foliage, sap, stem, and root feeders. Among them, 95.9% of insects were collected from privet leaves, 1 species was found feeding in stems and 6 species were root feeders. In contrast, only 27 species of insects feed on *Ligustrum* spp. in the U.S. Table 1 also includes an estimate of host range for each insect based on published reports.

Foliage-feeding Insects

Among the foliage-feeding insects in China, Argopistes tsekooni (Coleoptera: Chrysomelidae), Leptoypha hospita (Hemiptera: Tingidae) and an unidentified sawfly appeared to have the greatest impact on the plant. The extent of defoliation varied among sites, seasons and years (Figs. 1 and 2). In Zhanchuan, defoliation remained relatively constant throughout the sampling period fluctuating only slightly from 20% to 28% (Fig. 1A). Defoliation was highest at the She county site, averaging over 50% in late Jul 2005 (Fig. 1B). At the IOF site, defoliation ranged from about 15% in early May to about 27% in mid-Aug 2005. Defoliation in 2006 was generally higher at the IOF site, averaging about 34% for the year (Fig. 1C). Guiyang, a natural area, had the lowest defoliation of all sites averaging 1.6% in 2006 (Fig. 2). Lingnan had an average defoliation of 16% for 2006. Defoliation at this site ranged from a high of about 16% in late Apr to a low of less than 5% in Sep. Defoliation at the Huangshan city site, a site consisting of planted privet, generally declined over the season from a high of ca. 30% in TABLE 1. PHYTOPHAGOUS INSECTS COLLECTED FROM CHINESE PRIVET IN CHINA DURING 2005 AND 2006 WITH NOTES ON RELATIVE ABUNDANCE, STAGE OF DEVELOPMENT OBSERVED, METHOD OF CONFIRMATION OF L. SINENSE AS A HOST, PLANT PART ATTACKED, AND HOST RANGE.

Order/Family	Species	Relative frequency ^a		Host con- firmation ^c		$\operatorname{Host}_{\operatorname{range}^{\operatorname{d}}}$
Lepidoptera						
Hepialidae	Phassus excrescens Butler	С	\mathbf{L}		Stem	Po
Pyralidae	Diaphania nigropunctalis (Bremer)	С	L,A		Foliage	Ol
	Cnaphalocrocis medinalis(Güenée)	R	\mathbf{L}	0	Foliage	Po
	Parapoynx diminutalis Snellen	R	Α	0	Foliage	
	Parapoynx vittalis (Bremer)	R	Α	0	Foliage	
	Ostrinia furnacalis (Güenée)	R	Α	0		Unknown
	Diaphania indica (Saunders)	R	Α	0	Foliage	
	Pycnarmon cribrata (Fabricius)	R	Α		Foliage	
	<i>Hymenia recurvalis</i> (Fabricius)	R	Α	0	Foliage	
	Maruca testulais Geyer	R	Α	0	Foliage	
	Palpita inustata (Butler)	R	A	V		Unknown
	Endotricha theonalis (Walker)	R	A	V		Unknown
	Diaphania perspectalis (Walker)	R	A		Foliage	
TT 1. 11	Tryporyza incetulas (Walker)	R	A	0	Foliage	
Heliodinidae	Atrijuglans hitauhei Yang	R	A	0	Foliage	
Scythridae	Scythris sinensis Felder et Rogenhofer	R	A	0	Foliage	
Brahmaeidae	Brahmaea ledereri Rogenhofer	0	L,A	$\sqrt{1}$	Foliage	
Sphingidae Gelechiidae	Psilogramma menephron (Cramer) Telphusa sp.	O R	L A	N O	Foliage	Po Unknown
Noctuidae	Pseudaletia separata (Walker)	R	L	0	Foliage	
Noctuluae	Pangrapta cana Leech	O N	L,A	$\sqrt[3]{}$		Unknown
	Helicoverpa assulta (Güenée)	R	A	ò	Foliage	
	Ericeia fraterna (Moore)	R	Ĺ	0		Unknown
Arctiidae	Nyctemera adversata (Schaller)	R	Ĺ	0	Foliage	
11 ounduo	Spilarctia subcarnea (Walker)	0	Ĺ, A	\checkmark	Foliage	
	Creatonotus transiens (Walker)	R	A	Ó	Foliage	
	Amsacta lactinea (Cramer)	С	L, A	\checkmark	Foliage	
	Miltochrista aberrans Butler	R	Á	0	Foliage	Unknown
	Cyana sp.	R	Α	0	Foliage	Unknown
	Asura sp.	R	Α	0		Unknown
Psychidae	Cryptothelea variegata Snellen	\mathbf{C}	\mathbf{L}	V	Foliage	
Geometridae	Scopula caricaria Reutti	R	\mathbf{L}			Unknown
	Percnia luridaria (Leech)	R	Α			Unknown
	Naxa (Psilonaxa) seriaria Motschulsky	0	L,A		Foliage	
	Gelasma illiturata Walker	R	A	0	Foliage	
m (: : 1	Comostola subtiliaria (Bremer)	R	A	0		Unknown
Tortricidae	Archips seminubilis (Meyrick)	R	A	0		Unknown
	Grapholitha delineana Walker	R	Α	0	Foliage	P0
Hemiptera				,		
Tingidae	Leptoypha hospita Drake et Poor	C	Ν,Α		Sap	01
Pentatomidae	Nezara viridula (Linnaeus)	O	A	0	Sap	Po
	Menida sp.	C	A		Sap	Unknown
	Eysarcoris sp.	0	A	N	Sap	Unknown
	Pentatoma sp.	R	A	N	Sap	Unknown
	Homoeocerus sp.	0	N,A	N	Sap	Unknown
	Erthesina fullo (Thunberg) Palomena angulosa Motschulsky	R	A		Sap	Po
	Carbula obtusangula Reuter	R R	A A	$\sqrt[n]{}$	Sap Sap	Po Po
Coreidae	Riptortus pedestris (Fabricius)	n O	A	Ň	Sap Sap	Po
	Cletus punctiger Dallas	R	A	$\sqrt[n]{}$	Sap	Po
	Riptortus pedestris (Fabricius)	R	A	V	Sap	Po
Urostylidae	Urochela distincta Distant	0	A		Sap	Po
erosoj nado	2. Shora arothera Dibulit	Ŭ		_	~~P	- ~

*R, rare, taken at a few sites, usually in small numbers; O, occasionally collected at sites; C, common, taken at most sites.

L, larva; A, adult; N, nymph. "√"observed feeding on privet, "□"collected from Chinese privet and recorded as privet feeder in literature, "○"collected from Chinese privet, but not directly observed or recorded in literature as feeding on privet.

⁴Po, Polyphagous, feeds on plants from other families; Ol, Oligophagous,feeds mainly on Oleaceae; Mo, Monophagous on Chinese privet.

TABLE 1. (CONTINUED) PHYTOPHAGOUS INSECTS COLLECTED FROM CHINESE PRIVET IN CHINA DURING 2005 AND 2006 WITH NOTES ON RELATIVE ABUNDANCE, STAGE OF DEVELOPMENT OBSERVED, METHOD OF CONFIRMATION OF L. SINENSE AS A HOST, PLANT PART ATTACKED, AND HOST RANGE.

Order/Family	Species	Relative frequency ^a		Host con- firmation ^c	Feeding guild	Host range ^d
Plataspidae	Megacopta cribraria (Fabricius)	R	А	0	Sap	Po
Miridae	Halticus minutus Reuter	0	A	0	Sap	Po
	Adelphocoris fasiaticollis Reuter	R	А	\checkmark	Sap	Po
Scutelleridae	Hyperoncus lateritius Westwood	R	Α		Sap	Po
Lygaeidae	Nysius ericae (Schilling)	R	Α	0	Sap	Po
Homoptera						
Cicadellidae	Cicadella viridis (Linnaeus)	0	N,A	0	Sap	Po
Cercopidae	Clovia bipunctata (Kirby)	R	N,A	\checkmark	Sap	Po
	Abidama contigua Walker	0	N,A	0	Sap	Unknown
Membracidae	Tricentrus sp.	R	Α	0	Sap	Unknown
Aphrophoridae	Aphrophota sp.	С	N,A		Sap	Unknown
Flatidae	Geisha sp.	0	Α		Sap	Unknown
	Salurnis marginella Guérin	С	Α		Sap	Po
	Lawana sp.	0	Α		Sap	Unknown
Ricaniidae	Pochazia sp.	R	Α		Sap	Unknown
	Euricania ocellus Walker	С	Α	0	Sap	Po
	Pochazia guttifera Walker	С	Α	0	Sap	Po
Issidae	Sivaloka sp.	0	Α	0	Sap	Unknown
Diaspididae	Pseudaulacaspis pentagona (Targioni-Tozzetti)	С	N ,A		Sap	Po
Coleoptera				,		
Chrysomelidae	Argopistes tsekooni Chen	\mathbf{C}	L,A	N	Foliage	
	Longitarsus bimaculatus?Baly?	\mathbf{C}	Α			Unknown
	Psylliodes punctifrons Baly	0	Α	0	Foliage	
	Pseudodera xanthospila Baly	0	Α		Foliage	
	Argopus balyi Harold	0	Α		Foliage	
	Manobidia nipponica ChujjG	R	Α	0		Unknown
	Altica viridicyanea Baly	R	Α	0	Foliage	
	Psylliodes sp.	R	Α	0		Unknown
	Aphthonomorpha collaris (Baly)	R	Α	0	Foliage	
	Aphthona varipes Jacoby	R	A	0	Foliage	
	Aphthona strigosa Baly	R	A	0	Foliage	
	Longitarsus dorsopictus Chen	R	A	0	Foliage	
	Longitarsus lohita Maulik	R	A	0	Foliage	
	Hemipyxis plagideroides (Motschulsky)	R	A	0	Foliage	
	Monolepta hieroglyphica (Motschulsky)	R	A		Foliage	
	Cryptocephalus sp.	R	A			Unknown
	Basiprionota bisignata (Boheman)	R	A		Foliage	
	Ambrostoma quadriimpressum (Motschulsky)	R	A	0	Foliage	
	Paleosepharia lequidambra Gressitt & Kimoto		A	0	Foliage	
	Acrothinium gaschkevitschii (Motschulsky)	R	A		Foliage	
	Mimastra soreli Baly	R	A	0	Foliage	
	Plagiodera versicolora Laicharting	R	A			Unknown
	Phaedon brassicae Baly	R	A	0	Foliage	
	Euliroetis ornata (Baly)	R	A	0	Foliage	
	Monolepta selmani Gressitt et Kimoto	R	A	0		Unknown
	Coenobius longicornis Chfi ja	R	A	0	Foliage	
	Adiscus variabilis (Jacoby)	R	A	0		Unknown
	Adiscus exilis (Weise)	R	A	0		Unknown
	Colaspoides sp.	R	A	0		Unknown
	Oomorphoides yaosanicus (Chen)	R	A	0	Foliage	
	Agetocera spp.	R	A	0		Unknown
	Gastrolinoides japonica Harold	R	A	0		Unknown
	Basilepta ruficolle Jacoby	R	Α	0	Foliage	P0

^aR, rare, taken at a few sites, usually in small numbers; O, occasionally collected at sites; C, common, taken at most sites.

L, larva; A, adult; N, nymph. "V"observed feeding on privet, "□"collected from Chinese privet and recorded as privet feeder in literature, "○"collected from Chinese privet, but not directly observed or recorded in literature as feeding on privet.

Po, Polyphagous, feeds on plants from other families; Ol, Oligophagous, feeds mainly on Oleaceae; Mo, Monophagous on Chinese privet.

TABLE 1. (CONTINUED) PHYTOPHAGOUS INSECTS COLLECTED FROM CHINESE PRIVET IN CHINA DURING 2005 AND 2006 WITH NOTES ON RELATIVE ABUNDANCE, STAGE OF DEVELOPMENT OBSERVED, METHOD OF CONFIRMATION OF L. SINENSE AS A HOST, PLANT PART ATTACKED, AND HOST RANGE.

Order/Family	Species	Relative frequency ^a		Host con- firmation ^c	Feeding guild	${ m Host} { m range}^{ m d}$
	Stenoluprus cyaneus Baly	R	A	0	Foliage	Unknown
	Colaphellus bowringii Baly	R	Α	0	Foliage	
	Phaedon brassicae Baly	R	А	0	Foliage	
	Plagiodera versicolora (Laicharting)	Ō	Ā	0	Foliage	
	Dercefina flavocincta (Hope)	R	А	0		Unknown
	Gallerucida ornatipemmis (Duvivier)	R	А	0		Unknown
	Cleoporus variabilis (Baly)	R	А	0		Unknown
	Eutettix apricus Melichar	R	А	0	Foliage	
	Adiscus grandipalpus Tan	R	Α	0		Unknown
	Melixanthus pieli (Pic)	R	Α	0		Unknown
	Smaragdina aurita hammarstraemi (Jacobson)	R	Α		Foliage	Po
	Aulacophora lewisii Baly	R	Α	0	Foliage	Po
	Paridea biplagiata (Fairmaire)	R	Α	0	Foliage	
	Temnaspis nankinea (Pic)	R	Α		Foliage	
Crioceridae	Lilioceris maai Gressitt and Kimoto	R	Α	0	Foliage	
	Lilioceris impressa (Fabricius)	R	Α		Foliage	
	Lilioceris minima (Pic)	R	Α		Foliage	
	Lema (Lema) scutellaris (Kraatz)	R	А		Foliage	
	Lema(Lema) concinnipennis Baly	R	А	0	Foliage	
	Lilioceris rugata (Baly)	R	А	0	Foliage	
	Lilioceris scapularis (Baly)	R	А	0		Unknown
Curculionidae	Sympiezomias velatus (Chevrolat)	Ō	Ā	\checkmark	Foliage	
	Symplezomias spp.	Ō	Ā	Ń		Unknown
	Euops sp.	$\mathbf{\tilde{R}}$	Ā	Ń		Unknown
	Apoderus geniculatus Jekel	R	Ā	Ń	Foliage	
	Alcidodes sauteri (Heller)	0	A	Ń		Unknown
	Myllocerinus aurolineatus Voss	R	A	Ń	Foliage	
	Anthonomus bisignifer Schenkling	R	A	Ń		Unknowr
	Callosobruchus chinensis (Linnaeus)	R	A	ò	Foliage	
	Myllocerinus ochrolineatus Voss	R	Ā	\checkmark	0	Unknowr
Meloidae	Zonitis japonica Pic	0	A	ò		Unknowr
meiorade	Lytta caraganae Pallas	ŏ	A	0		Unknowr
Hispidae	Cassida japana Baly	R	A			Unknowr
inspiddo	Laccoptera quadrimaculata (Thunberg)	R	A	Ń	Foliage	
	Thlaspida biramosa Boheman	R	A	V	Foliage	
	Cassida piperata Hope	R	A	V	Foliage	
Eumolpidae	Smaragdina nigrifrons (Hope)	R	A	V	Foliage	
Coccinellidae	Henosepilachna vigintioctopunctata (Fabricius)		A	V	Foliage	
Cotemeniaae	Epilachna freyana Beilawski	č	A	V	Foliage	
	Epilachna quadricollis (Dieke)	č	A	V	Foliage	
Scarabaeidae	Holotrichia parallela Motschulsky	č	A	V	Root	Po
Cetoniidae	Protaetia (Calo) aerata (Erichson)	R	A	V	Foliage	
CetoIIIIdae	Protaetia brevitarsis Lewis	R	A	V	Foliage	
	Oxycetonia bealiae (Gory et Percheron)	R	A	V	0	Unknown
	Pseudodiceros nigrocyaneus (Bourgoin)	R	A	V		Unknown
	Rhomborrhina unicolor Motschulsky	R	A	N		Unknown
	Oxycetonia jucunda Faldermann	R	A	V	Foliage	
Rutelidae	Anomala corpulenta Motschulsky	R	A	Ň	Foliage	
	Anomala olivea Lin	R	A	V		Unknown
	Adoretus sinicus Burmeister	R R	A	V	0	
				$\sqrt[n]{}$	Root	Unknown
Oodomorida	Hoplia communis Waterhouse	0 P	L,A	N O		Po Unknown
Oedemeridae	Xanthochroa hilleri Harold	R	A	0		Unknown
Interprising and the second se	Gonocephalum pubiferum Reitter	R	N		Root	Po University
Nitidulidae	Librodor japonicus Motschulsky	R	Α		ronage	Unknown

^aR, rare, taken at a few sites, usually in small numbers; O, occasionally collected at sites; C, common, taken at most sites. L, larva; A, adult; N, nymph. "V"observed feeding on privet, "□"collected from Chinese privet and recorded as privet feeder in literature, "○"collected from Chi-

nese privet, but not directly observed or recorded in literature as feeding on privet.

Po, Polyphagous, feeds on plants from other families; Ol, Oligophagous, feeds mainly on Oleaceae; Mo, Monophagous on Chinese privet.

TABLE 1. (CONTINUED) PHYTOPHAGOUS INSECTS COLLECTED FROM CHINESE PRIVET IN CHINA DURING 2005 AND 2006WITH NOTES ON RELATIVE ABUNDANCE, STAGE OF DEVELOPMENT OBSERVED, METHOD OF CONFIRMATION OFL. SINENSE AS A HOST, PLANT PART ATTACKED, AND HOST RANGE.

Order/Family	Species	Relative frequency ^a	0	Host con- firmation ^c	Feeding guild	Host range ^d
Elateridae	Pleonomus canaliculatus Faldermann	R	А	\checkmark	Root	Po
	Agriotes subrittatus Motschulsky	\mathbf{R}	А	\checkmark	Root	Po
	Sarpedon atratus Fleutiaux	R	А	\checkmark	Root	Unknown
Languriidae	Anadastus analis Fairmaire	R	А	0	Foliage	Unknown
Lagriidae	Lagria nigricollis Hope	R	А	0	Foliage	Unknown
Cantharidae	Cantharis violaceipemis Gorh	0	А	0	Foliage	Unknown
	Cantharis sp.	R	Α	0	Foliage	Unknown
Buprestidae	Agrilus spp.	R	Α	\checkmark	Foliage	Po
Orthoptera						
Catantopidae	Oxya intricata (Stal)	0	N,A	0	Foliage	Po
· · · · · · · · · · · · · · · · · · ·	Xenocatantops brachycerus (Will)	0	N.A	0	Foliage	
Tettigoniidae	Prohimerta (Anisotima) guizhouensis Gorochov	Ο	N,A	0	Foliage	Po
-	& Kang				-	
	Mirollia formosana Shiraki	R	N,A	0	Foliage	Po
	Hexacentrus unicolor Serville	R	N,A	0	Foliage	Po
	<i>Kuzicus (Kuzicus) suzukii</i> Matsumura & Shiraki	R	N,A	0	Foliage	Po

^aR, rare, taken at a few sites, usually in small numbers; O, occasionally collected at sites; C, common, taken at most sites. ^bL, larva; A, adult; N, nymph.

" $\sqrt{}$ " observed feeding on privet, " \Box " collected from Chinese privet and recorded as privet feeder in literature, " \bigcirc " collected from Chinese privet, but not directly observed or recorded in literature as feeding on privet.

⁴Po, Polyphagous, feeds on plants from other families; Ol, Oligophagous,feeds mainly on Oleaceae; Mo, Monophagous on Chinese privet.

mid-May to a low of ca. 8% in early Oct. A natural site on a nearby island had a defoliation rate of about 30% as well (Fig. 3), suggesting that defoliation was similar in an area regardless of site condition. The mean percent defoliation for Chinese privet per year among all sites and all years of study was $20.5 \pm 8.2\%$.

Stem Damage

Phassus excrescens (Lepidoptera: Hepialoidae) was the only stem borer found feeding on Chinese privet in our survey where 5.3% (48 of 900 privets) of the plants were damaged by it. Larvae of the insect were collected from trunks of Chinese privet where they bored in the xylem causing galls. While feeding, they created an off white mass consisting of silk, excrement, and wood scraps that covered the entrance to the larval gallery. Borer entrance holes were 29.77 ± 1.95 cm (n= 48) from the ground and the average diameter of attacked stems was 2.27 ± 0.72 cm (n = 48).

Root and Seed Damage

Six species of insects were found feeding on roots of Chinese privet. All 6 fed on fine roots or the root surface. Observations of the above ground plant health gave no indication root-feeders were present. No seed-feeders were found in either immature or mature seeds.

DISCUSSION

In order to collect the most natural enemies of privet, survey sites were selected to include diverse habitats varying from natural areas to semi-natural and planted sites. Anhui province was selected as the primary survey area, because it was the best climatic match to the southeastern United States. Climatic matching is important for conventional biological control to insure the selected agents are adapted to the climate where they will be released (Andres et al. 1976; Harley & Forno 1992). Guizhou province was another important survey area because it is near the center of the range of Chinese privet in China.

Chinese privet is a common ornamental shrub but not a noxious weed in China, suggesting that natural enemies suppress populations. We found 170 phytophagous insect species on Chinese privet in China. Most were foliage-feeding insects despite phenolic compounds in privet leaves that likely provide some protection against damage from generalist herbivores (Swearingen et al. 2002). In the United States, Johnson & Lyon (1991) list at least 27 species of insects or mites that feed on Ligustrum spp., however, none suppress populations of this plant in forests. Most are not specialist on Chinese privet so it seems likely that the diverse and abundant insect fauna in China is important in regulating Chinese privet populations in its native habitat. Other factors

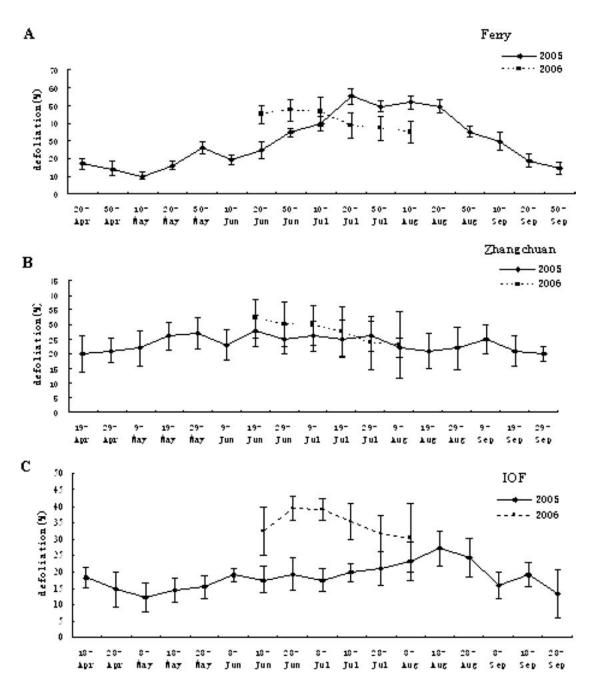


Fig. 1. Seasonal Chinese privet defoliation at: (A) Zhanchuan (a semi-natural site), (B) She County (a planted site), and (C) IOF (a semi-natural site) in Anhui Province. Means ± SME are shown.

also may be involved such as disease organisms not include in this survey. Phytophagous insects were collected by hand picking or net sweeping. Most were determined as feeding on Chinese privet by observations made during surveys in the field and through the literature. However, other insects that were not privet feeders and only occasionally rested on the plants were likely included in sweep net samples. To distinguish among them, we made notes in Table 1 showing which were confirmed as feeding on privet during our surveys ($\sqrt{}$), were collected during our surveys and recorded as privet feeders in the literatures (\Box), or collected from Chinese privet, but were not

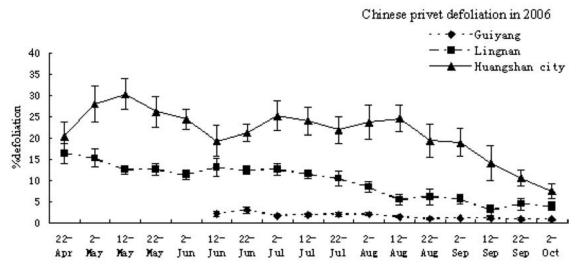


Fig. 2. Seasonal Chinese privet defoliation in 2006 in Guiyang, a natural site in Guizhou Province, Lingnan, a natural site in Anhui Province and Huangshan city, a planted site in Anhui Province. Means±SME are shown.

confirmed as privet feeders by personal observation or in the literature (\bigcirc) . We confirmed 81 feeding on privet by personal observation (Y. Z. Zhang), 88 were collected from privet and were reported in the literature as feeding on privet, and 1 species was collected but could not be confirmed by either method. Table 1 provides the most comprehensive listing of phytophagous insect feeding on Chinese privet to date.

When screening potential biological control agents for invasive weeds, their host range is one of the most important factors because only host specific agents will be considered for release to control invasive weeds. Polyphagous species were included in Table 1 to provide a complete listing with no attempt to differentiate good candidates for testing.

We included all insects found on privet, not just the most common ones, because some insects that are rare in their native country and suppressed by their own natural enemies are effec-



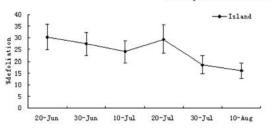


Fig. 3. Seasonal Chinese privet defoliation on an island natural site in Huangshan city in Anhui Province. Means ± SME are shown.

tive biological control agents when released from their own population regulating fauna.

Due to host specificity and the severe damage it caused on Chinese privet (Zhang et al., unpublished data), A. tsekooni may be the most promising biological control agent. It was apparent in our field surveys that defoliation rates were high when populations of A. tsekooni were large. Also, preliminary host specificity tests suggest its host range is restricted to *Ligustrum* spp. (Zhang et al. unpublished data). Examples of flea beetle as biological control agents of exotic weeds include Altica carduorum Guer. (Chrysomelidae: Coleoptera) on Cirsium arvense (L.) Scop. (Asteraceae) (Wan et al. 1996) and Agascicles hyprophila Selman et Vogt in China for control of Alternanthera philoxeroides (Mart.) Griseb., a global virulent weed from South America (Julien et al. 1995). Argopistes tsekooni feeds on most members of the genus *Ligustrum*. However, since no indigenous *Ligustrum* spp. occur in the U.S. and all *Ligustrum* spp. in the U.S. are listed as invasive weeds (Miller et al. 2004), A. tsekooni is a potential biological control that warrants further testing.

Leptoypha hospita could be another promising biocontrol agent because it has a limited host range in the Oleaceae (Li 2001) and often occurred in high numbers on Chinese privet in our sample areas. Likewise, the unidentified sawfly may also be an important defoliator. Thus far we have been unable to rear adults for identification so we cannot fully evaluate its potential for biological control. However, we have not observed it attacking other plant species during our field surveys.

Feeding by *P. excrescens* weakened the trunk resulting in breakage or, in some cases, the stems died as a result of girdling by the larvae. However, it has a broad host range and is considered an important pest of many plant species. Therefore, it is unlikely that it could be developed as a biological control agent.

Defoliation of privet varied widely among sites. The highest defoliation was recorded at the She County site which was a planted site. The lowest was on privet at the Guiyang site a natural area in Guizhou Province. That site was selected because it was near the center of the range of Chinese privet and, therefore, likely to have high number of phytophagous insects. We are uncertain why privet defoliation was low at this site but it may be the result of high numbers of defoliator natural enemies, or the more widely scattered and shaded privet population we sampled at that location. Defoliation of privet at the Lingnan site in Anhui Province, another natural area, was also relatively low compared with the She County site, or the Zhanchuan and IOF sites which we classified as semi-natural. The average 20% defoliation rate of L. sinense in China for all sites combined demonstrates that defoliating insects have a large impact on privet even when their own populations are being regulated by natural enemies. These results suggest that in the absence of natural enemies some of these insects may be effective biocontrol agents.

ACKNOWLEDGMENT

This research is part of an ongoing Sino-US Chinese privet biological control cooperative program funded by the USDA-Forest Service, Southern Research Station, Research Work Unit 4552, and the Natural National Science Foundation of China (30525009, 30621003). We are grateful to Ding Jianqing and Wei Wei for helpful comments on survey plan; Fang Fang, Li Li and Chen Yuhui for field assistance. We are also grateful to the many taxonomists who helped with identification of our specimens.

References Cited

- ANDRES, L. A., C. J. DAVIS, P. HARRIS, AND A. J. WAP-SHERE. 1976. Biological control of weeds, pp. 481-493 In C. B. Huffaker and P. S. Messenger [eds.], Theory and Practice of Biological Control. Academic Press, New York.
- CHOU, I., J. S. LU, J. HUANG, AND S. Z. WANG. 1985. Fasc. 36 Homoptera: Fulgoroidea. *In* Editorial Committee of Fauna Sinica, Academia Sinica [eds.], Economic Insect Fauna of China. Science Press, Beijing, China (in Chinese).
- COATES, A. M. 1965. Garden Shrubs and Their Histories. E. P. Dutton, New York, NY.
- DIRR, M. 1990. Manual of Woody Landscape Plants: Their Identification, Ornamental Characteristics, Culture, Propagation, and Uses. 4th Edition. Stipes Publishing Co., Champaign, IL. 826 pp.
- FAULKNER, J. L., E. E. C. CLEBSCH, AND W. L. SANDERS. 1989. Use of prescribed burning for managing natural and historic resources in Chickamauga and Chattanooga national military park, USA. Environmental Management 13: 603-612.

- FLEPPC. 2007. List of Florida's invasive plant species. Wildland Weeds 10: 13-16.
- GE, Z. L. 1966. Fasc. 10 Homoptera: Cicadellidae, In Editorial Committee of Fauna Sinica, Academia Sinica [eds.], Economic Insect Fauna of China. Science Press, Beijing, China (in Chinese).
- HARLEY, K. L. S., AND I. W. FORNO. 1992. Biological Control of Weeds: A Handbook for Practitioners and Students. Inkata Press, Melbourne, Australia.
- HARRINGTON, T., AND J. H. MILLER. 2005. Effects of application rate, timing and formulation of glyphosate and triclopyr for control of Chinese privet (*Ligustrum sinense*). Weed Tech. 19: 47-54.
- JOHNSON, W. T., AND H. H. LYON. 1991. Insects That Feed on Trees and Shrubs. Cornell University Press, Ithaca, NY. 560 pp.
- JULIEN, M. H., B. SKARRATT, AND G. F. MAYWALD. 1995. Potential geographical distribution of alligator weed and its biological control by Agasicles hygrophila. J. Aquatic Plant Management 33: 55-60.
- LI, C. R. 2001. A Revision of Chinese Tingidae with Studies on Some Morphological Characters (Insecta: Hemiptera). Ph. D. Thesis, NanKai University.
- LIU, C. L. 1963. Fasc. 5 Coleoptera: Coccinellidae, In Editorial Committee of Fauna Sinica, Academia Sinica [eds.], Economic Insect Fauna of China. Science Press, Beijing, China (in Chinese).
- LIU, Y. Q., AND J. W. BAI. 1977. Fasc. 11 Lepidoptera: Totricoidae, *In* Editorial Committee of Fauna Sinica, Academia Sinica [eds.], Economic Insect Fauna of China. Science Press, Beijing, China (in Chinese).
- MADDEN, J. E., AND J. T. SWARBRICK. 1990. Chemical control of *Ligustrum lucidum*. Plant Protection Quarterly 5: 145-147.
- MERRIAM, R. W., AND E. FEIL. 2002. The potential impact of an introduced shrub on native plant diversity and forest regeneration. Biological Invasions 4: 369-373.
- MILLER, J. H., E. B. CHAMBLISS AND C. T. BARGERON. 2004. Invasive Plants of the Thirteen Southern States. 2006. http://www.invasive.org/seweeds.cfm>.
- NATURESERVE. 2006. NatureServe Explorer: An Online Encyclopedia of Life [web application]. Version 6.1. NatureServe, Arlington, Virginia http://www.na-tureserve.org/explorer>.
- OUYANG, M. A., AND J. N. ZHOU. 2003. Studies on the phenol glycoside constituents of *Ligustrum sinense*. GuihaiA 23: 276-278 (in Chinese).
- OUYANG, M. A. 2003. Studies on lignans and flavonoid glycosides of *Ligustrum sinense*. Chinese Traditional and Herbal Drugs 34: 196-199 (in Chinese).
- QUI, L. Q., B. M. MIAO, AND M. Z. ZHANG. 1992. Tomus. 61 Ligustrum Linn., pp. 139-177 *In* M. Z. Zhang and L. Q. Qiu [eds.], Flora Reipublicae Popularis Sinicae. Science Press, Beijing, China.
- RUDIS, V. A., A. GRAY, W. MCWILLIAMS, R. O'BRIEN, C. OLSON, S. OSWALT, AND B. SCHULZ. 2006. Regional monitoring of nonnative plant invasions with the Forest Inventory and Analysis program, pp. 49-64 *In* R. E. McRoberts and others [eds.], Proceedings of the Sixth Annual FIA Symposium, 2004 September 21-24, Denver, CO. Gen. Tech. Rep. WO-70. U.S. Department of Agriculture, Forest Service, Washington, DC.
- SMALL, J. K. 1933. Manual of the Southeastern Flora. The University of North Carolina Press, Chapel Hill. 1499 pp.
- STONE, S. L. 1997. Privet removed from Austin Nature Preserves (Texas). Restoration and Management Notes 15: 93.

- STROMAYER, K. A. K., R. J. WARREN, A. S. JOHNSON, P. E. HALE, C. L. ROGERS, AND C. L. TUCKER. 1998a. Chinese privet and the feeding ecology of whitetailed deer: the role of an exotic plant. The J. Wildlife Management 62: 1321-1329.
- STROMAYER, K. A. K., WARREN, R. J., AND T. B. HAR-RINGTON. 1998b. Managing Chinese privet for whitetailed deer. Southern J. Appl. Forestry 22: 227-230.
- SUN, J. H., Z. D. LIU, K. O. BRITTON, P. CAI, D. ORR, AND J. HOUGH-GOLDSTEIN. 2006. Survey of phytophagous insects and foliar pathogens in China for a biocontrol perspective on Kudzu, *Pueraria montana* var. lobata (Willd.) Maesen and S. Almeida (Fabaceae). Biol. Cont. 36: 22-31.
- SWEARINGEN, J., K. RESHETILOFF, B. SLATTERY, AND S. ZWICKER. 2002. Plant Invaders of Mid-Atlantic Natural Areas. National Park Service and U.S. Fish and Wildlife Service, Washington, D.C. pp. 82.
- TAN, J. J., P. Y. YU, H. X. LI, AND S. Y. WANG. 1985. Fasc. 18 Coleoptera: Chrysomelidae (?), In Editorial Committee of Fauna Sinica, Academia Sinica [eds.], Economic Insect Fauna of China. Science Press, Beijing, China (in Chinese).
- TENNESSEE EXOTIC PEST PLANTS COUNCIL. 1996. Invasive Exotic Pest Plants of Tennessee. http://www.Webdriver.com/tn-eppc/exlist.htm.
- THE NATURE CONSERVANCY. 2004. Element stewardship abstract for *Ligustrum* spp. privet. http://tncweeds.ucdavis.edu/esadocs/documnts/ligu_sp.pdf>.
- UNIVERSITY OF CONNECTICUT. 2004. Invasive plant atlas of New England. http://www.lib.uconn.edu/webapps/ipane/browsing.cfm?descriptionid=63>.
- USDA-NRCS. 2002. The PLANTS Database, Version 3.5. Baton Rouge, LA. < http://plants.usda.gov/>.
- USDI, FISH AND WILDLIFE SERVICE. 1992. Endangered and Threatened Species of the Southeastern United States (The Red Book). USFWS, Southeastern Region, Atlanta, GA.
- VAN DRIESCHE, R. G., AND T. S. BELLOWS, JR. 1996. Biological Control. Chapman & Hall, New York.

- WAN, F. H., P. HARRIS, L. M. CAI, AND M. X. ZHANG. 1996. Biology and suitability of Altica carduorum (Chrysomelidae: Coleoptera), a defoliator of Cirsium arvense (L.) Scop. Biocont. Sci.Technol. 6: 59-519.
- WANG, P. Y. 1980. Fasc. 21 Lepidoptera: Pyralidae, In Editorial Committee of Fauna Sinica, Academia Sinica [eds.], Economic Insect Fauna of China. Science Press, Beijing, China (in Chinese).
- WESTBROOKS, R. G., AND J. W. PREACHER. 1986. Poisonous Plants of Eastern North America. University of South Carolina Press, Columbia. 172 pp.
- WU, Z., AND P. H. RAVEN. 2003. Flora of China. Science Press, Beijing, and Missouri Botanical Garden Press, St. Louis (Multiple volumes, some in draft form). ">http://flora.huh.harvard.edu/china/.
- WYMAN, W. 1973. Shrubs and Vines for American gardens. MacMillan Publishing Co., Inc., New York, NY. 613 pp.
- YU, P. Y., WANG, S. Y., AND X. K. YANG. 1996. Fasc. 54 Coleoptera: Chrysomelidae (?), *In* Editorial Committee of Fauna Sinica, Academia Sinica [eds.], Economic Insect Fauna of China. Science Press, Beijing, China (in Chinese).
- ZHANG, S. M. 1985. Fasc. 31 Hemiptera (1), In Editorial Committee of Fauna Sinica, Academia Sinica [eds.], Economic Insect Fauna of China. Science Press, Beijing, China (in Chinese).
- ZHANG, S. M. 1995. Fasc. 50 Hemiptera (2), In Editorial Committee of Fauna Sinica, Academia Sinica [eds.], Economic Insect Fauna of China. Science Press, Beijing, China (in Chinese).
- ZHAO, Y. C., AND Y. Q. CHEN. 1980. Fasc. 20 Coleoptera: Curculionidae (1), *In* Editorial Committee of Fauna Sinica, Academia Sinica [eds.], Economic Insect Fauna of China. Science Press, Beijing, China (in Chinese).
- ZHENG, H. Z., Y. WU, J. Q. DING, D. BINION, W. D. FU, AND R. REARDON. 2004. Invasive Plants of Asian Origin Establish in the United States and Their Natural Enemies. Vol. 1. USDA Forest Service Forest Health Technology Enterprise Team.